

First Release

Year: LX. Zagreb, 21 August 2023 RAD-2023-1-1/6

ISSN 1334-0557



AVERAGE MONTHLY NET AND GROSS EARNINGS OF PERSONS IN PAID EMPLOYMENT FOR JUNE 2023

The average monthly paid net earnings per person in paid employment in legal entities in the Republic of Croatia for June 2023 amounted to 1 150 euro, which represented a nominal increase of 1.5% and a real increase of 0.6%, as compared to May 2023.

The average monthly gross earnings per person in paid employment in legal entities in the Republic of Croatia for June 2023 amounted to 1 590 euro, which represented a nominal increase of 1.8% and a real increase of 0.9%, as compared to May 2023.

The highest average monthly paid net earnings per person in paid employment in legal entities for June 2023 were paid in the activity Air transport and amounted to 1 943 euro, while the lowest earnings were paid in the activity Manufacture of wearing apparel and amounted to 742 euro.

The average monthly gross earnings per person in paid employment in legal entities for June 2023 were the highest in the activity Air transport and amounted to 2 829 euro, while the lowest earnings were in the activity Manufacture of wearing apparel and amounted to 969 euro.

The average monthly paid net earnings per person in paid employment in legal entities in the Republic of Croatia for June 2023 were 12.4% higher in nominal terms and 4.5% higher in real terms, as compared to the same month last year.

The average monthly gross earnings per person in paid employment in legal entities in the Republic of Croatia for June 2023 were 14.1% higher in nominal terms and 6.0% higher in real terms, as compared to the same month last year.

In the period from January to June 2023, the average monthly paid net earnings per person in legal entities in the Republic of Croatia amounted to 1 123 euro, which represented a nominal increase of 11.9% and a real increase of 1.8%, as compared to the same period of 2022.

In the period from January to June 2023, the average monthly gross earnings per person in legal entities in the Republic of Croatia amounted to 1 547 euro, which represented a nominal increase of 13.5% and a real increase of 3.3%, as compared to the same period of 2022.

In June 2023, there were 175 paid hours on average, which was a decrease of 4.4% as compared to May 2023. The highest number of paid hours was recorded in the activity Water transport (183) and the lowest one in Social work activities without accommodation (151).

The average monthly paid net earnings per hour for June 2023 amounted to 6.44 euro, which was 5.7% higher than in May 2023. As compared to the same month last year, they increased by 12.2%.

The average monthly gross earnings per hour for June 2023 amounted to 8.91 euro, which was 6.2% higher than in May 2023. As compared to the same month last year, they increased by 14.1%.

Median net earnings for June 2023 amounted to 991 euro, while median gross earnings amounted to 1 327 euro.

Detailed data can be downloaded from the link Statistics in Line.

1 AVERAGE MONTHLY NET AND GROSS EARNINGS FOR JUNE 2023

| | | | Indices | | | | | |
|------------------------------------------------------|---------|-------------|--------------------------|---------------------------|-----------------------------------|--|--|--|
| | VI 2023 | I – VI 2023 | <u>VI 2023</u> V 2023 | <u>VI 2023</u> VI 2022 | <u>I – VI 2023</u> I – VI 2022 | | | |
| Net earnings | | | | | | | | |
| Average monthly paid net earnings per employee, euro | 1 150 | 1 123 | 101,5 | 112,4 | 111,9 | | | |
| Real net earnings per employee | | | 100,6 | 104,5 | 101,8 | | | |
| Gross earnings | | | | | | | | |
| Average monthly gross earnings per employee, euro | 1 590 | 1 547 | 101,8 | 114,1 | 113,5 | | | |
| Real gross earnings per employee | | | 100,9 | 106,0 | 103,3 | | | |
| Net earnings per hour | | | | | | | | |
| Average paid net earnings per hour, euro | 6,44 | 6,39 | 105,7 | 112,2 | 111,1 | | | |
| Real net earnings per hour | | | 104,8 | 104,3 | 101,1 | | | |
| Gross earnings per hour | | | | | | | | |
| Average monthly gross earnings per hour, euro | 8,91 | 8,80 | 106,2 | 114,1 | 112,7 | | | |
| Real gross earnings per hour | | | 105,3 | 106,0 | 102,5 | | | |

2 DISTRIBUTION OF NET AND GROSS EARNINGS, BY QUARTILES, FOR JUNE 2023

| | VI 2023 | | | | | | | |
|-----------------------------|--------------------|----------------------|--|--|--|--|--|--|
| | Net earnings, euro | Gross earnings, euro | | | | | | |
| First (lower) quartile | 751 | 976 | | | | | | |
| Second quartile (median) | 991 | 1 327 | | | | | | |
| Third (upper) quartile | 1 327 | 1 823 | | | | | | |
| Fourth quartile | z | z | | | | | | |

3 DISTRIBUTION OF NET AND GROSS EARNINGS, BY DECILES, FOR JUNE 2023

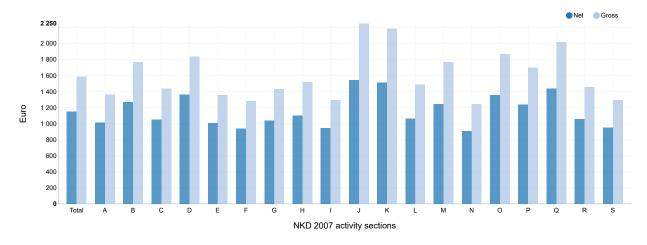
| | VI 2023 | | | | | |
|-----------------------|--------------------|----------------------|--|--|--|--|
| | Net earnings, euro | Gross earnings, euro | | | | |
| First decile | 647 | 823 | | | | |
| Second decile | 711 | 914 | | | | |
| Third decile | 796 | 1 039 | | | | |
| Fourth decile | 887 | 1 176 | | | | |
| Fifth decile (median) | 991 | 1 327 | | | | |
| Sixth decile | 1 106 | 1 507 | | | | |
| Seventh decile | 1 247 | 1 714 | | | | |
| Eighth decile | 1 420 | 1 967 | | | | |
| Ninth decile | 1 751 | 2 495 | | | | |
| Tenth decile | z | z | | | | |

4 PAID OFF NON-TAXABLE INCOMES, ACCORDING TO NKD 2007¹⁾, JUNE 2023

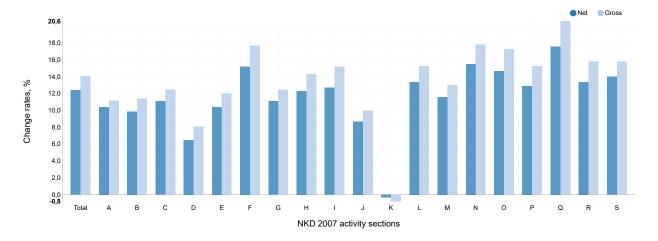
| Average non-taxable income by number of receivers, euro variety of persons in employment who received earnings, euro Total 100 1 A Agriculture, forestry and fishing 83 22 B Mining and quarrying 200 66 C Manufacturing 81 11 D Electricity, gas, steam and air conditioning supply 74 11 E Water supply, sewerage, waste management and remediation activities 116 25 F Construction 110 11 G Wholesale and retail trade; repair of motor vehicles and motorcycles 86 11 H Transportation and storage 112 22 I Accommodation and storage 112 22 I Information and communication 89 00 K Financial and insurance activities 111 11 I Real estate activities 74 11 M Professional, scientific and technical activities 72 11 N Administrative and support service activities 95 22 O Public administration and defence; compulsory social security 96 00 U Human health and social work activities 137 22 Human health and social work activities 137 22 Human health and recreation 189 11 Average non-taxable income by number of receivers in employment who received earnings, euro Average non-taxable income by number of receivers, europyment who received earnings, euro 100 110 110 111 111 111 111 1 | | | VI 2023 | | | | |
|--------------------------------------------------------------------------------------------------------------------------------------------------------------------------------------------------------------------------------------------------------------------------------------------------------------------------------------------------------------------------------------------------------------------------------------------------------------------------------------------------------------------------------------------------------------------------------------------------------------------------------------------------------------------------------------------------------------------------------------------------------------------------------------------------------------------------------------------------------------------------------------------------------------------------------------------------------------------------------------------------------------------------------------------------------------------------------------------------------------------------------------------------------------------------------------------------------------------------------------------------------------------------------------------------------------------------------------------------------------------------------------------------------------------------------------------------------------------------------------------------------------------------------------------------------------------------------------------------------------------------------------------------------------------------------------------------------------------------------------------------------------------------------------------------------------------------------------------------------------------------------------------------------------------------------------------------------------------------------------------------------------------------------------------------------------------------------------------------------------------------------|---|----------------------------------------------------------------------|-------------------------------|-------------------------------------------------------------------|--|--|--|
| A Agriculture, forestry and fishing B Mining and quarrying C Manufacturing B Electricity, gas, steam and air conditioning supply C Water supply; sewerage, waste management and remediation activities E Water supply; sewerage, waste management and remediation activities F Construction C Wholesale and retail trade; repair of motor vehicles and motorcycles B 6 11 C Transportation and storage I Accommodation and food service activities I Information and communication F Financial and insurance activities I Information and communication F Financial and insurance activities I Real estate activities I Real estate activities I Administrative and support service activities I Administrative and support service activities I Education P Education P Education P Human health and social work activities P Arts, entertainment and recreation | | | Average non-taxable income by | Average non-taxable income by number of persons in employment who | | | |
| B Mining and quarrying 200 6 C Manufacturing 81 1 D Electricity, gas, steam and air conditioning supply 74 11 E Water supply; sewerage, waste management and remediation activities 1116 33 F Construction 110 11 G Wholesale and retail trade; repair of motor vehicles and motorcycles 86 11 H Transportation and storage 112 2 2 I Accommodation and food service activities 111 1 11 J Information and communication 89 0 0 K Financial and insurance activities 111 1 1 L Real estate activities 74 11 M Professional, scientific and technical activities 72 11 N Administrative and support service activities 95 20 D Public administration and defence; compulsory social security 132 11 Education 96 00 Q Human health and social work activities 137 22 R Arts, entertainment and recreation 89 11 | | Total | 100 | 1 | | | |
| C Manufacturing D Electricity, gas, steam and air conditioning supply F Water supply; sewerage, waste management and remediation activities F Construction G Wholesale and retail trade; repair of motor vehicles and motorcycles B 6 11 Transportation and storage I 12 2 I Accommodation and food service activities I 111 11 Information and communication K Financial and insurance activities I 111 11 I Real estate activities F 10 Professional, scientific and technical activities F 11 Administrative and support service activities F 12 11 D Public administration and defence; compulsory social security F Education D Human health and social work activities F 137 2 F Arts, entertainment and recreation | Α | Agriculture, forestry and fishing | 83 | 2 | | | |
| D Electricity, gas, steam and air conditioning supply E Water supply; sewerage, waste management and remediation activities F Construction G Wholesale and retail trade; repair of motor vehicles and motorcycles H Transportation and storage 112 22 1 Accommodation and food service activities J Information and communication K Financial and insurance activities G1 11 L Real estate activities M Professional, scientific and technical activities 74 15 N Administrative and support service activities 9 Public administration and defence; compulsory social security P Education Q Human health and social work activities 89 11 12 13 14 15 16 17 17 18 18 19 10 10 10 11 11 11 11 12 12 13 14 15 16 17 17 18 18 18 18 18 18 18 18 | В | Mining and quarrying | 200 | 6 | | | |
| E Water supply; sewerage, waste management and remediation activities F Construction G Wholesale and retail trade; repair of motor vehicles and motorcycles 86 110 H Transportation and storage 112 2 Accommodation and food service activities 111 J Information and communication 89 K Financial and insurance activities 61 L Real estate activities 74 M Professional, scientific and technical activities N Administrative and support service activities 9 Public administration and defence; compulsory social security P Education Q Human health and social work activities R Arts, entertainment and recreation | C | Manufacturing | 81 | 1 | | | |
| F Construction 110 1 G Wholesale and retail trade; repair of motor vehicles and motorcycles 86 1 H Transportation and storage 112 2 I Accommodation and food service activities 111 1 J Information and communication 89 0 K Financial and insurance activities 61 1 L Real estate activities 74 1 M Professional, scientific and technical activities 72 1 N Administrative and support service activities 95 2 O Public administration and defence; compulsory social security 132 1 P Education 96 0 Q Human health and social work activities 137 2 R Arts, entertainment and recreation 89 1 | D | Electricity, gas, steam and air conditioning supply | 74 | 1 | | | |
| G Wholesale and retail trade; repair of motor vehicles and motorcycles H Transportation and storage 112 2 1 Accommodation and food service activities 111 1 Information and communication 89 K Financial and insurance activities 61 1 Real estate activities 74 1 Professional, scientific and technical activities 72 1 Administrative and support service activities 95 2 Public administration and defence; compulsory social security 96 Q Human health and social work activities 89 1 Arts, entertainment and recreation | Е | Water supply; sewerage, waste management and remediation activities | 116 | 3 | | | |
| H Transportation and storage 112 2 I Accommodation and food service activities 111 11 J Information and communication 89 0 K Financial and insurance activities 61 11 L Real estate activities 74 11 M Professional, scientific and technical activities 72 11 N Administrative and support service activities 95 2 O Public administration and defence; compulsory social security 132 11 P Education 96 0 Q Human health and social work activities 137 2 R Arts, entertainment and recreation 89 11 | F | Construction | 110 | 1 | | | |
| I Accommodation and food service activities Information and communication K Financial and insurance activities K Financial and insurance activities Real estate activities The Professional, scientific and technical activities N Administrative and support service activities Public administration and defence; compulsory social security P Education Q Human health and social work activities R Arts, entertainment and recreation 111 121 131 131 131 131 131 13 | G | Wholesale and retail trade; repair of motor vehicles and motorcycles | 86 | 1 | | | |
| Information and communication K Financial and insurance activities C Real estate activities The Professional, scientific and technical activities The Administrative and support service activities The Administrative and support service activities The Public administration and defence; compulsory social security The Education The Education The Education Service activities The Education Service activities The Education Service activities The Education Service activities Service activities The Education Service activities Service | Н | Transportation and storage | 112 | 2 | | | |
| K Financial and insurance activities 1 Real estate activities 7 Professional, scientific and technical activities 7 Administrative and support service activities 7 Administrative and support service activities 9 Public administration and defence; compulsory social security P Education Q Human health and social work activities 1 Arts, entertainment and recreation 6 1 1 1 1 2 1 3 1 3 2 3 1 3 2 4 1 3 2 5 1 3 3 7 4 8 1 3 1 3 2 7 3 8 1 3 1 3 1 3 1 3 1 3 1 3 1 3 | 1 | Accommodation and food service activities | 111 | 1 | | | |
| L Real estate activities 74 11 M Professional, scientific and technical activities 72 11 N Administrative and support service activities 95 22 O Public administration and defence; compulsory social security 132 11 P Education 96 00 Q Human health and social work activities 137 22 R Arts, entertainment and recreation 89 11 | J | Information and communication | 89 | 0 | | | |
| M Professional, scientific and technical activities 72 1 N Administrative and support service activities 95 2 O Public administration and defence; compulsory social security 132 1 P Education 96 0 Q Human health and social work activities 137 2 R Arts, entertainment and recreation 89 1 | K | Financial and insurance activities | 61 | 1 | | | |
| N Administrative and support service activities 95 2 O Public administration and defence; compulsory social security 132 1 P Education 96 0 Q Human health and social work activities 137 2 R Arts, entertainment and recreation 89 1 | L | Real estate activities | 74 | 1 | | | |
| O Public administration and defence; compulsory social security P Education Q Human health and social work activities R Arts, entertainment and recreation 132 132 132 132 133 233 137 243 253 264 275 287 298 137 298 137 208 137 208 137 208 137 208 138 139 130 130 130 130 130 130 130 | М | Professional, scientific and technical activities | 72 | 1 | | | |
| P Education 96 COORDINATION 97 | N | Administrative and support service activities | 95 | 2 | | | |
| Q Human health and social work activities 137 2 R Arts, entertainment and recreation 89 1 | О | Public administration and defence; compulsory social security | 132 | 1 | | | |
| R Arts, entertainment and recreation 89 1 | Р | Education | 96 | 0 | | | |
| | Q | Human health and social work activities | 137 | 2 | | | |
| S Other service activities 100 1 | R | Arts, entertainment and recreation | 89 | 1 | | | |
| | S | Other service activities | 100 | 1 | | | |

¹⁾ Activity sections T (Activities of households as employers; undifferentiated goods – and services – producing activities of households for own use) and U (Activities of extraterritorial organisations and bodies) as well as their divisions are not presented in this First Release since they were not covered by the survey.

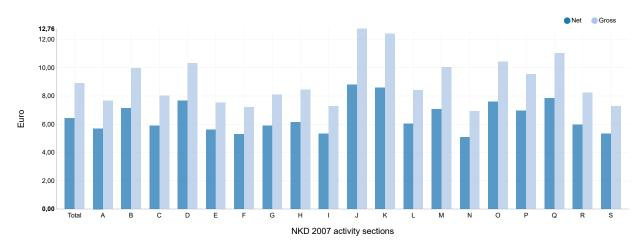
G-1 AVERAGE MONTHLY NET AND GROSS EARNINGS FOR JUNE 2023, ACCORDING TO NKD 2007



G-2 ANNUAL CHANGE RATES OF AVERAGE NET AND GROSS EARNINGS FOR JUNE 2023, ACCORDING TO NKD 2007



G-3 AVERAGE MONTHLY NET AND GROSS EARNINGS PER PAID HOUR FOR JUNE 2023, ACCORDING TO NKD 2007



NKD 2007 activity sections

- A Agriculture, forestry and fishing
- B Mining and quarrying
- C Manufacturing
- D Electricity, gas, steam and air conditioning supply
- E Water supply; sewerage, waste management and remediation activities
- F Construction
- G Wholesale and retail trade; repair of motor vehicles and motorcycles
- H Transportation and storage
- I Accommodation and food service activities
- J Information and communication
- K Financial and insurance activities
- L Real estate activities
- M Professional, scientific and technical activities
- N Administrative and support service activities
- O Public administration and defence; compulsory social security
- P Education
- Q Human health and social work activities
- R Arts, entertainment and recreation
- S Other service activities

5 AVERAGE MONTHLY PAID OFF NET EARNINGS OF PERSONS IN EMPLOYMENT IN $2023^{1)}$, ACCORDING TO NKD 2007

| | | Average paid net earnings per person in employment, euro | | | Indices of change in average monthly paid net earnings according to pays for month | | | | | | |
|------|---------------------------------------------------------------------------------------|----------------------------------------------------------|-------|-------|------------------------------------------------------------------------------------|--------------------------|---------------------------|-----------------------------------|--------------------------|---------------------------|-----------------------------------|
| | | | For m | onth | | Nominal | | | Real | | |
| | | IV | v | VI | I – VI | <u>VI 2023</u> V 2023 | <u>VI 2023</u> VI 2022 | <u>I – VI 2023</u> I – VI 2022 | <u>VI 2023</u> V 2023 | <u>VI 2023</u> VI 2022 | <u>I – VI 2023</u> I – VI 2022 |
| 0 | Public administration and defence; compulsory social security | 1 305 | 1 301 | 1 357 | 1 290 | 104,3 | 114,7 | 111,7 | 103,4 | 106,6 | 101,6 |
| 84 | Public administration and defence; compulsory social security | 1 305 | 1 301 | 1 357 | 1 290 | 104,3 | 114,7 | 111,7 | 103,4 | 106,6 | 101,6 |
| 84.1 | Administration of the State and the economic and social policy of the community | 1 298 | 1 310 | 1 348 | 1 299 | 102,9 | 113,1 | 111,3 | 102,0 | 105,1 | 101,3 |
| 84.2 | Provision of services to the community as a whole | 1 333 | 1 316 | 1 386 | 1 305 | 105,3 | 115,8 | 111,8 | 104,4 | 107,6 | 101,7 |
| 84.3 | Compulsory social security activities | 1 096 | 1 106 | 1 171 | 1 101 | 105,9 | 116,7 | 113,4 | 105,0 | 108,5 | 103,2 |
| Р | Education | 1 162 | 1 178 | 1 239 | 1 176 | 105,2 | 112,9 | 110,3 | 104,3 | 104,9 | 100,4 |
| 85 | Education | 1 162 | 1 178 | 1 239 | 1 176 | 105,2 | 112,9 | 110,3 | 104,3 | 104,9 | 100,4 |
| 85.1 | Pre-primary education | 917 | 927 | 946 | 921 | 102,0 | 111,2 | 109,4 | 101,1 | 103,3 | 99,5 |
| 85.2 | Primary education | 1 137 | 1 163 | 1 235 | 1 159 | 106,2 | 113,9 | 110,9 | 105,3 | 105,9 | 100,9 |
| 85.3 | Secondary education | 1 168 | 1 182 | 1 242 | 1 180 | 105,1 | 114,6 | 111,0 | 104,2 | 106,5 | 101,0 |
| 85.4 | Higher education | 1 610 | 1 622 | 1 732 | 1 621 | 106,8 | 112,4 | 110,3 | 105,8 | 104,5 | 100,4 |
| 85.5 | Other education | 898 | 905 | 894 | 900 | 98,8 | 111,6 | 114,1 | 97,9 | 103,7 | 103,8 |
| 85.6 | Educational support activities | 1 194 | 1 233 | 1 235 | 1 201 | 100,2 | 111,9 | 116,8 | 99,3 | 104,0 | 106,3 |
| Q | Human health and social work activities | 1 358 | 1 364 | 1 437 | 1 340 | 105,4 | 117,6 | 110,4 | 104,5 | 109,3 | 100,5 |
| 86 | Human health activities | 1 458 | 1 463 | 1 541 | 1 435 | 105,3 | 117,5 | 109,7 | 104,4 | 109,2 | 99,8 |
| 86.1 | Hospital activities | 1 539 | 1 528 | 1 617 | 1 501 | 105,8 | 117,9 | 109,2 | 104,9 | 109,6 | 99,4 |
| 86.2 | Medical and dental practice activities | 1 287 | 1 335 | 1 383 | 1 306 | 103,6 | 116,3 | 111,5 | 102,7 | 108,1 | 101,5 |
| 86.9 | Other human health activities | 1 346 | 1 353 | 1 432 | 1 320 | 105,8 | 118,1 | 111,4 | 104,9 | 109,8 | 101,4 |
| 87 | Residential care activities | 959 | 954 | 1 011 | 950 | 106,0 | 115,8 | 111,8 | 105,1 | 107,6 | 101,7 |
| 87.1 | Residential nursing care activities | 892 | 881 | 952 | 882 | 108,1 | 117,1 | 111,1 | 107,1 | 108,8 | 101,1 |
| 87.2 | Residential care activities for mental retardation, mental health and substance abuse | 1 031 | 1 024 | 1 097 | 1 024 | 107,1 | 115,2 | 110,7 | 106,1 | 107,1 | 100,7 |
| 87.3 | Residential care activities for the elderly and disabled | 903 | 898 | 944 | 892 | 105,1 | 116,0 | 112,2 | 104,2 | 107,8 | 102,1 |
| 87.9 | Other residential care activities | 1 122 | 1 122 | 1 184 | 1 115 | 105,5 | 114,1 | 110,9 | 104,6 | 106,0 | 100,9 |
| 88 | Social work activities without accommodation | 855 | 870 | 918 | 866 | 105,5 | 101,4 | 98,4 | 104,6 | 94,2 | 89,5 |
| 88.1 | Social work activities without accommodation for the elderly and disabled | 843 | 874 | 1 157 | 917 | 132,4 | 157,8 | 125,3 | 131,2 | 146,7 | 114,0 |
| 88.9 | Other social work activities without accommodation | 857 | 869 | 887 | 861 | 102,1 | 96,6 | 96,6 | 101,2 | 89,8 | 87,9 |

¹⁾ On the basis of user requirements, we are publishing a supplement to the regular First Release issued once in three months. Data are presented at the group level (three digits) for NKD 2007 sections O, P and Q.

6 AVERAGE MONTHLY GROSS EARNINGS OF PERSONS IN EMPLOYMENT IN 2023¹⁾, ACCORDING TO NKD 2007

| | | Average gross earnings per person in employment, euro | | | Indices of change in average monthly gross earnings according to pays for month | | | | | | |
|------|---------------------------------------------------------------------------------------|-------------------------------------------------------|-------|-------|---------------------------------------------------------------------------------|--------------------------|---------------------------|-----------------------------------|--------------------------|---------------------------|-----------------------------------|
| | | | For m | onth | | Nominal | | | Real | | |
| | | IV | ٧ | VI | I – VI | <u>VI 2023</u> V 2023 | <u>VI 2023</u> VI 2022 | <u>I – VI 2023</u> I – VI 2022 | <u>VI 2023</u> V 2023 | <u>VI 2023</u> VI 2022 | <u>I - VI 2023</u> I - VI 2022 |
| 0 | Public administration and defence; compulsory social security | 1 780 | 1 771 | 1 868 | 1 755 | 105,5 | 117,3 | 113,2 | 104,6 | 109,0 | 103,0 |
| 84 | Public administration and defence; compulsory social security | 1 780 | 1 771 | 1 868 | 1 755 | 105,5 | 117,3 | 113,2 | 104,6 | 109,0 | 103,0 |
| 84.1 | Administration of the State and the economic and social policy of the community | 1 790 | 1 807 | 1 874 | 1 790 | 103,7 | 115,0 | 112,4 | 102,8 | 106,9 | 102,3 |
| 84.2 | Provision of services to the community as a whole | 1 803 | 1 773 | 1 892 | 1 757 | 106,7 | 118,8 | 113,4 | 105,7 | 110,4 | 103,2 |
| 84.3 | Compulsory social security activities | 1 503 | 1 518 | 1 621 | 1 511 | 106,8 | 119,7 | 115,7 | 105,8 | 111,2 | 105,3 |
| Р | Education | 1 581 | 1 599 | 1 701 | 1 599 | 106,4 | 115,3 | 111,8 | 105,5 | 107,2 | 101,7 |
| 85 | Education | 1 581 | 1 599 | 1 701 | 1 599 | 106,4 | 115,3 | 111,8 | 105,5 | 107,2 | 101,7 |
| 85.1 | Pre-primary education | 1 228 | 1 244 | 1 274 | 1 235 | 102,4 | 113,0 | 111,0 | 101,5 | 105,0 | 101,0 |
| 85.2 | Primary education | 1 504 | 1 527 | 1 646 | 1 527 | 107,8 | 117,2 | 112,5 | 106,8 | 108,9 | 102,4 |
| 85.3 | Secondary education | 1 630 | 1 652 | 1 747 | 1 649 | 105,8 | 116,7 | 112,6 | 104,9 | 108,5 | 102,5 |
| 85.4 | Higher education | 2 286 | 2 303 | 2 490 | 2 305 | 108,1 | 113,9 | 111,5 | 107,1 | 105,9 | 101,5 |
| 85.5 | Other education | 1 218 | 1 227 | 1 214 | 1 220 | 98,9 | 113,5 | 116,2 | 98,0 | 105,5 | 105,7 |
| 85.6 | Educational support activities | 1 640 | 1 686 | 1 699 | 1 642 | 100,8 | 112,7 | 118,2 | 99,9 | 104,7 | 107,6 |
| Q | Human health and social work activities | 1 887 | 1 896 | 2 016 | 1 857 | 106,3 | 120,6 | 111,9 | 105,4 | 112,1 | 101,8 |
| 86 | Human health activities | 2 042 | 2 051 | 2 178 | 2 005 | 106,2 | 120,3 | 111,2 | 105,3 | 111,8 | 101,2 |
| 86.1 | Hospital activities | 2 166 | 2 150 | 2 296 | 2 105 | 106,8 | 120,8 | 110,4 | 105,8 | 112,3 | 100,5 |
| 86.2 | Medical and dental practice activities | 1 786 | 1 858 | 1 940 | 1 812 | 104,4 | 119,2 | 113,1 | 103,5 | 110,8 | 102,9 |
| 86.9 | Other human health activities | 1 859 | 1 873 | 1 996 | 1 819 | 106,6 | 121,3 | 113,1 | 105,6 | 112,7 | 102,9 |
| 87 | Residential care activities | 1 261 | 1 251 | 1 346 | 1 244 | 107,6 | 119,4 | 113,9 | 106,6 | 111,0 | 103,6 |
| 87.1 | Residential nursing care activities | 1 167 | 1 149 | 1 260 | 1 148 | 109,7 | 120,8 | 113,4 | 108,7 | 112,3 | 103,2 |
| 87.2 | Residential care activities for mental retardation, mental health and substance abuse | 1 348 | 1 334 | 1 455 | 1 335 | 109,1 | 119,1 | 112,7 | 108,1 | 110,7 | 102,5 |
| 87.3 | Residential care activities for the elderly and disabled | 1 181 | 1 171 | 1 251 | 1 162 | 106,8 | 119,7 | 114,6 | 105,8 | 111,2 | 104,3 |
| 87.9 | Other residential care activities | 1 513 | 1 512 | 1 615 | 1 500 | 106,8 | 116,7 | 112,5 | 105,8 | 108,5 | 102,4 |
| 88 | Social work activities without accommodation | 1 129 | 1 149 | 1 226 | 1 144 | 106,7 | 102,9 | 99,2 | 105,7 | 95,6 | 90,3 |
| 88.1 | Social work activities without accommodation for the elderly and disabled | 1 125 | 1 168 | 1 618 | 1 239 | 138,5 | 168,2 | 129,2 | 137,3 | 156,3 | 117,6 |
| 88.9 | Other social work activities without accommodation | 1 129 | 1 147 | 1 174 | 1 134 | 102,4 | 97,0 | 97,2 | 101,5 | 90,1 | 88,4 |

¹⁾ On the basis of user requirements, we are publishing a supplement to the regular First Release issued once in three months. Data are presented at the group level (three digits) for NKD 2007 sections O, P and Q.

NOTES ON METHODOLOGY

Data sources

Data on monthly net and gross earnings as well as data on paid hours were gathered by processing data from the Report on Income, Income Tax and Surtax as well as Contributions for Mandatory Insurances (JOPPD form), in effect since 1 January 2014.

All persons or entities that are the payers of income for which the income tax regulations prescribe the obligation of accounting and paying deduction tax are under the obligation to submit the JOPPD form.

Coverage and comparability

Data comprise persons in employment in legal entities of all types of ownership, government bodies, and bodies of local and regional self-government units, on the territory of the Republic of Croatia.

Persons employed in crafts and trades and free lances and employed insured persons – private farmers are not covered, so data on their pays are not included in the data on average earnings.

Data on monthly net and gross earnings of persons employed in legal entities include net and gross earnings of persons in permanent employment, irrespective of the kind of employment and number of working-hours.

Persons in part-time employment who received earnings are expressed in full-time equivalent.

Data on monthly net and gross earnings are presented according to realised pays in the current month for the previous month, which is in line with pay dynamics in most legal entities, so the average earnings refer to the month for which the pay has been received. It does not apply to paid non-taxable incomes.

Non-taxable incomes received by person in employment are presented in table 4.

The following non-taxable incomes are covered, according to codes on the JOPPD form:

- Code 21 gift for a child younger than 15 and benefit for a newborn, up to a prescribed amount
- Code 22 occasional bonuses (Christmas bonus, annual leave bonus, etc.), up to a prescribed amount
- Code 24 supplements for seafarers, up to a prescribed amount
- Code 25 compensation for living separately from family, up to a prescribed amount
- Code 26 severance, up to a prescribed amount
- Code 60 jubilee payments to persons in employment depending on years of service, up to a prescribed amount
- code 61 occasional bonuses (Christmas bonus, annual leave bonus, etc.) for previous taxation periods (subsequent payments), up to a prescribed amount
- Code 62 expenses for food and accommodation of seasonal workers, according to Article 7, Item 35, of the Income Tax Ordinance
- Code 63 pecuniary awards for performance results and other types of additional awarding of persons in employment (supplemental earnings, supplements to monthly earnings, etc.)
- expenses for accommodation and food of persons engaged in occasional seasonal agricultural works, according to Article 6, Item 10, of the Code 64 -Income Tax Ordinance
- Code 65 pecuniary lump-sum reimbursements for covering food costs of persons in employment, up to a prescribed amount
- Code 66 food expanses for persons in employment emerged during employment with the employer based on authentic documentation, up to a prescribed amount
- Code 67 accommodation expenses for persons in employment emerged during employment with the employer based on authentic documentation, paid through cashless transaction
- Code 68 transmitted to workload a second authentic documentation, transmitted to worker's account
- reimbursements for expanses of hospitality, tourist and other services rendered during workers' vacation, pursuant to regulations determined Code 69 by the ministry in charge for tourism
- Code 70 reimbursements for expanses of regular care for workers' children in institutions of pre-school education as well as in other legal entities or natural persons (kindergartens etc.)
- Code 71 premiums of supplemental and additional health inisurance in effect since 2020.

Data from January 2016 and onwards are not comparable to previously published monthly data.

Definitions

Average monthly paid net earnings comprise income of a person in employment earned for work done during regular working hours as well as annual leave, paid leave, public holidays and day-offs as prescribed by law, sickness leave up to 42 days, absence for continuing professional education, during lay-off and job stop caused against person's will and of no fault of his own and net pays on the basis of compensations, allowances and rewards in sums which are subject to contributions, taxes and

Average monthly gross earnings include all kinds of net pays on the basis of employment and the following mandatory allocations: pension insurance contributions,

Number of paid hours is a number of hours for which persons in employment were paid. They include hours actually worked (hours done during regular working time and overtime hours) and hours not actually worked (annual leave, holidays, sick leave lasting less than 42 days and other paid hours not actually done). Paid hours do not include working hours not actually worked which are paid outside a legal entity (sick leave hours lasting over 42 days, maternity leave hours, hours of shorter working time

Average monthly net and gross earnings per person in employment are calculated by dividing the total of pays with the number of persons in employment expressed in full-time equivalent.

Average monthly net and gross earnings per paid hour are calculated by dividing the total of pays with the total number of paid hours.

Indices of nominal net and gross earnings are calculated from the data on average monthly net and gross earnings for the respective months and year.

Real indices of net and gross earnings are calculated by dividing index of nominal net and gross earnings with a consumer price index for the respective month and year.

Median monthly net and gross earnings are calculated by determining a mean after earnings of persons in employment have been rank-ordered from the lowest to the highest one and show that 50% of persons in employment get earnings that are equal to or lower than that amount (median) and another 50% get earnings that are equal to or higher than that amount (median).

Quartile monthly net and gross earnings are calculated by dividing the earnings of persons in employment into four equal parts after they have been rank-ordered from the lowest to the highest one. Then the amount is selected below which 25%, 50%, 75% and 100% of the earnings of persons in employment are placed. They can be divided to first (lower) quartile, second quartile (median), third (upper) quartile and fourth quartile.

The first (lower) quartile indicates that 25% of persons in employment get earnings that are equal to or lower than the first quartile, while 75% of persons in employment get earnings that are equal to or higher than the first quartile.

The third (upper) quartile indicates that 75% of persons in employment get earnings that are equal to or lower than the third quartile, while 25% of persons in employment get earnings that are equal to or higher than the third quartile.

Decile monthly net and gross earnings are calculated by dividing earnings of persons in employment into ten equal parts after they have been rank-ordered from the lowest to the highest one. Then the amount is selected below which 10%, 20%, 30%, 40%, 50%, 60%, 70%, 80%, 90% and 100% of earnings of persons in employment are placed.

The first decile includes persons in employment with the lowest monthly earnings and indicates that 10% of persons in employment get earnings that are equal to or lower than the first decile, while 90% of persons in employment get earnings that are equal to or higher than that amount. The second decile includes persons in employment who get earnings that are higher than those included in the first decile and lower than those included in the third decile, etc.

Abbreviations

NKD 2007 National Classification of Activities, 2007 version data are not published for confidentiality reasons

Symbols

0

Published by the Croatian Bureau of Statistics, Zagreb, Ilica 3, P. O. B. 80

Phone: (+385 1) 48 06 111 Press corner: press@dzs.hr

Persons responsible:

Dubravka Rogić Hadžalić, Director of Demographic and Social Statistics Directorate Lidija Brković, Director General

Prepared by:

Snježana Varga, Marinka Radman Ćosić and Borislav Maoduš

USERS ARE KINDLY REQUESTED TO STATE THE SOURCE.

Customer Relations and Data Protection Department

Information and user requests Phone: (+385 1) 48 06 138, 48 06 154 E-mail: stat.info@dzs.hr

> Subscription Phone: (+385 1) 48 06 115 E-mail: prodaja@dzs.hr