

# First Release

Year: LX. Zagreb, 10 November 2023 POD-2023-1-1

ISSN 1334-0557



# BASIC STRUCTURAL BUSINESS INDICATORS OF ENTERPRISES, 2022 Provisional Data

Presented data refer to the business economy of the Republic of Croatia concerning activities of all market producers, except for activities classified in section Agriculture, forestry and fishing. The data are published at the level of the statistical unit "enterprise" in accordance with the definition and rules set out in the Council Regulation (EEC) No 696/93 of 15 March 1993 on the statistical units for the observation and analysis of the production system in the Community. They are harmonised with relevant European Union standards and they are also internationally comparable.

Presented data are not comparable with the data on the structure and business collected and/or processed according to the methodologies having a different approach and/or using different concepts and definitions.

More detailed data by activities and employment size classes are available on the website of the Croatian Bureau of Statistics under "PC-Axis databases", which enables browsing and exporting of data in various formats.

#### The largest share in turnover was generated by enterprises in section G

According to the provisional results, in accordance with the definitions of structural business statistics (see Notes on Methodology), a total of 225 975 enterprises employing 1 253 197 persons were active in the business economy in 2022, and they generated a total turnover of 1 076.5 billion kuna.

The largest number of enterprises operated in section M (Professional, scientific and technical activities), in which there were 37 428 active enterprises, or 16.6%, and in section G (Wholesale and retail trade; repair of motor vehicles and motorcycles), in which 35 464, or 15.7%, enterprises operated.

The largest number of employed persons was engaged in section C (Manufacturing), 274 498, or 21.9%, and in section G (Wholesale and retail trade; repair of motor vehicles and motorcycles), 246 431, or 19.7%.

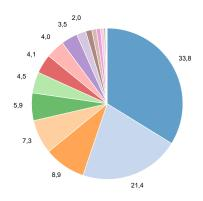
Enterprises in section G (Wholesale and retail trade; repair of motor vehicles and motorcycles) had the largest share in the generated turnover, of 33.8%, or 363.4 billion kuna. They were followed by enterprises in section C (Manufacturing), with a generated turnover of 229.9 billion kuna, or 21.4%.


# 1 BASIC STRUCTURAL BUSINESS INDICATORS, ACCORDING TO NKD 2007, IN 2022

	Number of active enterprises	Number of employees and self-employed persons	Turnover, thousand kuna <sup>1)</sup>
Business economy	225 975	1 253 197	1 076 540 420
B Mining and quarrying	190	1 882	1 512 485
C Manufacturing	23 952	274 498	229 863 714
D Electricity, gas, steam and air conditioning supply	661	14 802	95 758 920
E Water supply; sewerage, waste management and remediation activities	830	31 003	14 009 176
F Construction	28 573	139 720	78 172 184
G Wholesale and retail trade; repair of motor vehicles and motorcycles	35 464	246 431	363 385 787
H Transportation and storage	13 447	76 605	48 311 473
I Accommodation and food service activities	21 353	115 605	44 245 350
J Information and communication	14 087	62 713	42 796 558
K Financial and insurance activities	1 668	38 108	64 103 626
L Real estate activities	6 201	12 584	10 298 573
M Professional, scientific and technical activities	37 428	92 987	38 009 274
N Administrative and support service activities	12 956	63 445	22 016 841
P Education	3 537	11 499	2 110 907
Q Human health and social work activities	6 817	27 957	8 058 364
R Arts, entertainment and recreation	3 723	15 970	9 379 615
S95 Repair of computers and personal and household goods	2 180	4 255	1 614 304
S96 Other personal service activities	12 908	23 133	2 893 270

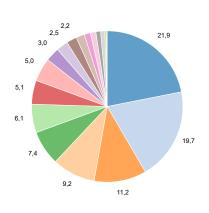
<sup>1)</sup> Deviation of sums may occur due to rounding of numbers.


# G-1 STRUCTURE OF GENERATED NET TURNOVER, BY NKD 2007 ACTIVITY SECTIONS, 2022





# G-2 SHARE OF NUMBER OF EMPLOYEES AND SELF-EMPLOYED PERSONS, BY NKD 2007 ACTIVITY SECTIONS, 2022





B Mining and quarrying

C Manufacturing

D Electricity, gas, steam and air conditioning supply

E Water supply; sewerage, waste management and remediation activities

F Construction

 $\ensuremath{\mathsf{G}}$  Wholesale and retail trade; repair of motor vehicles and motorcycles

H Transportation and storage

I Accommodation and food service activities

J Information and communication

K Financial and insurance activities

L Real estate activities

M Professional, scientific and technical activities

N Administrative and support service activities

P Education

Q Human health and social work activities

R Arts, entertainment and recreation

S95 Repair of computers and personal and household goods

S96 Other personal service activities

### **NOTES ON METHODOLOGY**

Structural business statistics (SBS) describe the structure, conduct and performance of economic activities of market producers, valued at market prices, by observing the units engaged in those activities. They provide information on income and expenditures, size, employment, productivity, national and regional specialisation, investments, etc.

The purpose of structural business statistics surveys is to monitor business operations and provide internationally comparable data in full accordance with European standards of structural business statistics (Regulation (EU) 2019/2152 of the European Parliament and of the Council of 27 November 2019 on European business statistics, repealing 10 legal acts in the field of business statistics). The obtained indicators enable the analysis of business and structural changes of the business population. They serve as a basis for performing market analysis and business decision-making as well as for the calculation of the gross domestic product and the assessment of basic macroeconomic categories.

#### Sources and methods of data collection

The SBS compilation data and those for calculation of indicators are entirely collected from the existing administrative and statistical sources. The principal data source in sections B – J, L – N and P – S is the Annual Financial Report of Entrepreneurs (GFI-POD form) taken over from the Financial Agency, while data in section K are obtained from the Croatian National Bank and the Croatian Financial Services Supervisory Agency. Additional data sources are other financial reports, records of the Tax Administration (profit and income taxes) and own survey of the Croatian Bureau of Statistics – the Annual Report on Gross Investment in Fixed Assets (INV-P form), in accordance with the relevant methodology.

#### **Observation units**

The main observation unit used in the structural business statistics is an enterprise – a business entity that makes an organisational unit engaged in producing goods and/or services and benefits from a certain degree of autonomy, in accordance with Council Regulation (EEC) No. 696/93 on the statistical units for the observation and analysis of the production system in the Community. Depending on the business and organisational situation, it may correspond to either one legal unit or a group of several legal units. In addition to legal units, enterprises also include free lances and crafts.

Each enterprise as a whole is assigned a code number of its principal activity according to the National Classification of Activities, 2007 version. The principal activity is determined and updated by the Statistical Business Register of the Croatian Bureau of Statistics. The criterion for determining the principal activity is the largest share in the total value added of an enterprise. If it is not possible to obtain accurate information on the value added, the activity classification has to be determined by using substitute criteria such as income and/or the number of employed persons. For enterprises classified in section K – Financial and insurance activities, observation units are still legal entities or natural persons, which are used as proxies for enterprises.

#### Coverage

Data are presented by sections and divisions of the National Classification of Activities, 2007 version (NKD 2007). They include active enterprises – market producers, that are classified into sections B – N, P – R and divisions S95 and S96, according to their principal activity.

#### **Publishing**

Provisional data are published within 11 months after the end of the reference (reporting) year and refer to three variables (Number of active enterprises, Number of employees and self-employed persons and Net turnover). The final results for the entire set of variables are published within 19 months after the end of the reference (reporting) year. After publishing the data in the Republic of Croatia, they are also published by Eurostat.

#### Confidentiality

Aggregate data, for which confidentiality must be upheld (because of a small number of units, the dominance rule or secondary confidentiality rule), are treated as such and are not published, which is in line with the Official Statistics Act (NN, No. 25/20) and the Regulation (EU) 2019/2152 of the European Parliament and of the Council.

## Definitions of variables and additional notes on methodology are available in the document

Business Operations of Enterprises since 2021 – Notes on Methodology

## Abbreviations

 EEC
 European Economic Community

 Eurostat
 Statistical Office of the European Union

 NKD 2007
 National Classification of Activities, 2007 version

 NN
 Narodne novine, official gazette of the Republic of Croatia

'000 thousand

This document has been produced with the financial assistance of the European Union. The contents of this document are the sole responsibility of the Croatian Bureau of Statistics and can under no circumstances be regarded as reflecting the position of the European Union.

Published by the Croatian Bureau of Statistics, Zagreb, Ilica 3, P. O. B. 80

Phone: (+385 1) 48 06 111 Press corner: press@dzs.hr

Persons responsible: Milenka Primorac Čačić, Director of Business Statistics Directorate Lidija Brković, Director General

> Prepared by: Paula Nimac and Stjepan Boroš

## USERS ARE KINDLY REQUESTED TO STATE THE SOURCE.

Customer Relations and Data Protection Department

Information and user requests Phone: (+385 1) 48 06 138, 48 06 154 E-mail: stat.info@dzs.hr

> Subscription Phone: (+385 1) 48 06 115 E-mail: prodaja@dzs.hr